# METHODOLOGY

**Open Access** 



# Development of a new heat tolerance assay system for rice spikelet sterility

Makoto Hakata<sup>\*</sup>, Hiroshi Wada, Chisato Masumoto-Kubo, Ryo Tanaka, Hiroyuki Sato and Satoshi Morita

# Abstract

**Background:** Reduction in rice yield caused by high temperature-induced spikelet sterility has been a serious concern in rice production. To date, several screening methods have been used, although their reproducibility is sometimes poor due to artifacts mainly caused by varietal differences in heading dates and panicle heights (i.e., the distance from the lamps).

**Methods:** We have developed a novel assay system for heat-induced spikelet sterility by using artificial rice paddies in phytotrons to conduct a highly reproducible assay throughout a year. Plants restricted to the main culm were treated under a series of heat conditions, and height uniformity of each plant was ensured by using height-adjustable pots.

**Results:** Results suggested that a 3-day heat treatment of 35 °C-day/29 °C-night cycles was the most suitable condition. Under the treatment, two distinct groups were identified among nine heat tolerant cultivars, with no varietal difference in panicle temperature, indicating that the system is capable of eliminating the varietal difference in panicle temperature.

**Conclusions:** It is concluded that the assay system would be a powerful tool for selecting heat tolerant varieties, as well as the analysis of genetic factors from various cultivars, eliminating potential artifacts.

**Keywords:** Spikelet fertility, Rice (*Oryza sativa* L.), Phytotron, High temperature, Heat tolerance, Flowering stage, Varietal difference

## Background

At present, deterioration of rice quality caused by heat stress during ripening has been a serious concern in rice production owing to climate change [1-3]. However, as air temperatures increase, spikelet sterility caused by high temperatures is also expected to become a serious problem in rice production globally, including Japan, as simulated by Horie et al. [4]. In fact, severe heat-induced rice spikelet sterility caused by high temperatures during flowering was observed in the summer of 2003 in China [5]. As global warming advances, the instability of rice production will be enhanced owing to the increased frequency of heat-induced spikelet sterility [6].

Spikelet sterility caused by high temperatures is known to occur following heat exposure of panicles during

\*Correspondence: hakata@affrc.go.jp

booting and flowering [7]. It begins to occur when the daily maximum temperature reaches approximately 34-36 °C [8–10], and high humidity promotes spikelet sterility [10, 11]. Low humidity [8, 11], wind [11], and high CO<sub>2</sub> concentration [11] also influence sterility. The mechanism(s) of rice spikelet sterility involves the lack of full development of pollen [12] and faulty dehiscence of anthers [7, 13] caused by high temperatures, resulting in a reduction in the number of healthy pollen grains at the stigma [7]. Consequently, heat-induced spikelet sterility causes a decline in fertility. However, the exact mechanism(s) of and the genes involved in heat-induced spikelet sterility remain unclear.

The impact on rice yield in Japan following further global warming using a crop simulation model suggested that the increasing high temperature tolerance by approximately  $1.5 \, ^{\circ}C$  during the flowering period would greatly reduce the incidence of spikelet sterility [4, 14]. Therefore, the promotion of rice breeding of



© The Author(s) 2017. This article is distributed under the terms of the Creative Commons Attribution 4.0 International License (http://creativecommons.org/licenses/by/4.0/), which permits unrestricted use, distribution, and reproduction in any medium, provided you give appropriate credit to the original author(s) and the source, provide a link to the Creative Commons license, and indicate if changes were made. The Creative Commons Public Domain Dedication waiver (http://creativecommons.org/ publicdomain/zero/1.0/) applies to the data made available in this article, unless otherwise stated.

Kyushu Okinawa Agricultural Research Center, National Agriculture and Food Research Organization, 496 Izumi, Chikugo, Fukuoka 833-0041, Japan

heat tolerant varieties is urgent, as well as understanding the mechanism(s) of high temperature-induced spikelet sterility, and the development of future adaptation technologies. To date, varietal differences in heat tolerance of spikelet sterility have been reported [9, 11, 13, 15–19]. The reported tolerant cultivars include three Indica cultivars, IR36, IR24, and IR64, two Japonica cultivars, Akitakomachi and Koshihikari, and an aus cultivar, N22. These cultivars were selected using three methods conducted under variable conditions, including temperature gradient chambers (TGC) under natural light, phytotrons, and greenhouses. To our knowledge, there has, to date, been no direct comparison of heat tolerance among these cultivars, presumably due to the technical limitations of each method, availability of germplasm, and expected growth response differences of *indica* and *japonica* types under specific screening conditions. Additionally, the optimal conditions for assaying heat-induced spikelet sterility have not been established.

It is generally known that panicles are the rice plant's heat-sensitive organ [20]. When evaluating cultivars in phytotron assays, one concern was that cultivar-to-cultivar variations of the panicle position potentially exist, which often causes variations in the distances between lamps and panicles. To reproducibly test heat-induced spikelet sterility, we have developed a new custom-built assay system that can be performed in two environmentally controlled growth chambers. In this system, the panicle top position in the artificial paddies that simulate the environmental conditions of the rice paddy (referred to as 'an artificial rice paddy') have been made to be adjustable, so that the position of all cultivars/lines can be uniform. We report here the robustness and reproducibility of the assay system by testing both high temperatureinduced spikelet sterility and panicle temperature among the reported heat-tolerant rice cultivars.

#### Methods

#### Plant materials and growth conditions

Rice seeds from nine cultivars (*Oryza sativa* L., see Table 1 for details) were sterilized, incubated in water at 15 °C for 7 days, seeded at 32 °C for 2 days, and grown in a phytotron (Growth Chamber TGE-3CS; Tsubuku Co., Ltd., and AirPEX Engineering Co., Ltd., Kurume, Japan) under metal halide lamps (M150FCLSP2-W/BUD, Iwasaki Electric Co., Ltd., Tokyo, Japan) with an intensity of 850 µmol photons  $m^{-2} s^{-1}$  PAR at the canopy position. They were cultivated in a cycle of day/night air temperatures of 26 °C (13 h, 5:50–18:50)/22 °C (11 h, 18:50–5:50) at 60% relative humidity (RH). The air temperature and relative humidity were controlled by using the sensors that placed at the panicle height of rice plant

Cultivar	Genotype
Akitakomachi (AKT)	japonica
Hitomebore (HTM)	japonica
Koshihikari (KSH)	japonica
Nipponbare (NPB)	japonica
Hinohikari (HNH)	japonica
Nikomaru (NKM)	japonica
IR24	indica
IR36	indica
N22 <sup>a</sup>	aus

<sup>a</sup> The seeds of N22 used JP.No.13107 from NARO Genebank

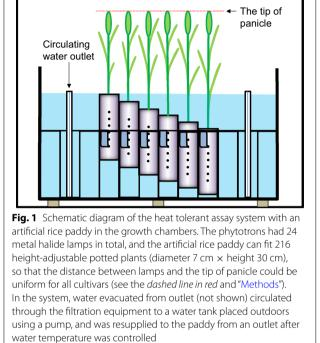
in the phytotron. For the light conditions, half of the lamps were turned off for 1 h at the beginning and end of 13 h of daytime. The water temperature in the artificial rice paddy (see below) was  $24.5 \pm 1.2$  °C (mean  $\pm$  SD, n = 144), ranging from 22.6 to 26.0 °C. Each plant was grown in a plastic pot (7 cm diameter, 30 cm in height) filled with 1120 ml of rice nursery culture soil containing 0.20 g of nitrogen and 0.12 g each of phosphate and potassium, and each plant was restricted to the main culm by the removal of the tillers. The resulting plants grew under the above conditions until the heading day, which is the day on which a panicle first appears on a rice plant.

#### Heat stress assay system in a phytotron

We developed a phytotron assay system for spikelet sterility tolerance (Fig. 1). The phytotron has 24 metal halide lamps built-in and includes an artificial rice paddy (1.33 m  $\times$  1.33 m  $\times$  depth 0.62 m) filled with water (0.51 ton). The water in the artificial rice paddy was circulated through an external flush tank, and returned to the flush tank after filtration with a pump. The artificial rice paddy is capable of containing a maximum of 216 pots with height adjustment to a maximum of 15 cm. To allow for height adjustment, a pair of six holes were punched in 3 cm steps at each of the two sides of each pot (Fig. 1).

#### High temperature treatment

On heading day, the potted plants were transferred to another phytotron, and exposed to cycles of 30-36 °C (13 h light)/26–30 °C (11 h dark) at 60% RH for 3 days. The height of the panicle tip was maintained at 70 cm by adjusting the pot from the water surface of the artificial rice paddy each day. For N22, which had a relatively large panicle height, the pot was set to the lowest position, and in case the height became >70 cm the culm was gently leaned over the adjacent pot space to ensure the same



Lamps

panicle tip height (70 cm above the water surface of the artificial rice paddy). The treated plants were then transferred to the previous phytotron and exposed to 26 °C (13 h light)/22 °C (11 h dark) at 60% RH until harvest.

#### Measurement of panicle temperature

According to Maruyama et al. [19], a data logger system (CR23X; Campbell Scientific, Inc., USA) was used to measure the spikelet temperature (referred to as 'panicle temperature') for one day after inserting a fine wire copper-constantan thermocouple into a spikelet between glumes on the second day of heat treatment. The spikelet was measured at approximately one third of the distance from the tip of the panicle.

#### Assay of spikelet fertility

After harvest, the panicles were dried at 30 °C for 3 days, separated into three sections (upper, middle, and under sections) in the primary rachis branches, and the number of mature seeds and empty caryopses of panicles of the middle section were counted.


#### Data analysis

Data were subjected to analysis of variance (ANOVA) using JMP software (version 12.1.0, SAS Institute Inc., Cary, NC). Analysis of the spikelet fertility and panicle temperature data was conducted using a Tukey's Honestly Significant Difference (HSD) test with JMP software.

#### Results

#### Design of a heat stress assay system in a phytotron

We provided a rice cultivar, Nipponbare (NPB) as a medium heat tolerance cultivar to reevaluate its rice fertility using the assay system and determine the optimal conditions for detecting the varietal differences reported with various heat tolerant cultivars. Two sets of phytotrons were used; one was used to grow rice to heading at 26 °C (13 h light)/22 °C (11 h dark), and used for grain filling after heat treatment, and the other was used for heat treatment under conditions of 35 °C (13 h light)/29 °C (11 h dark) for 3 days. The rice seedlings were grown for two weeks after germination, and then transferred to individual pots (Fig. 2a). Tillers were removed every 7 days until heading (Fig. 2b). On the day of heading, plants were transferred to another phytotron, and the height of the pots was adjusted each day over 3 days so that the panicle tip was set to 70 cm from the water surface on the artificial rice paddy during the duration of heat treatment (Fig. 2c). Among the plants shown in the photograph, the difference in height of the panicles after treatment was approximately 7 cm (Fig. 2d). Furthermore, during flowering at the 2nd day of heat treatment, a thermocouple was inserted into the floret at approximately one third of the distance from the panicle tip (Fig. 2e). The time course of panicle temperature under the 35 °C/29 °C treatment and water temperature were measured at 10-min intervals. Although the observed panicle temperature was initially unstable after thermocouple insertion, it was stably measured from the next day and was slightly higher than the air temperature during daytime (Additional file 1: Fig. S1). Based on this result, panicle temperature measurement in the floret was possible after the flower closed (Fig. 2f). In the 35 °C/29 °C treatment, the water temperature in the artificial rice paddy was 29.3  $\pm$  1.8 °C (mean  $\pm$  SD, n = 144), ranging from 26.3 to 32.0 °C (see Additional file 1: Fig. S1). After the heat treatment, the plants were returned to the previous phytotron [26 °C (13 h light)/22 °C (11 h dark)], and ripened for approximately 40 days (Fig. 2h). Additionally, plants grown without high temperature processing were used as the control (Fig. 2g). Under these conditions, the control plants had normal spikelet fertility, in contrast to the high temperature-treated plants which exhibited relatively large spikelet sterility with a high reproducibility.



# Determination of optimized conditions for identifying varietal differences

The 3-day high temperature treatment with a series of day/night temperature cycles with four cultivars comprising IR36 (heat-tolerant), NKM and HNH (heat-sensitive), and NPB (medium tolerance) showed a clear varietal difference among cultivars at >34 °C/28 °C. Under the 32 °C/26 °C conditions, there was no varietal difference in high temperature-induced spikelet sterility (Fig. 3). In contrast with the 32 °C/26 °C cycle, the 34 °C/28 °C cycle induced a reduction in spikelet fertility, and cultivar differences observed in the 35 °C/29 °C cycle showed the

largest variations in all temperature conditions tested (Fig. 3). However, florets treated at 36 °C/30 °C showed the smallest spikelet fertility with almost no varietal differences. Based on these data, it was suggested that the optimal conditions to assay heat-induced spikelet sterility using this system was 35 °C/29 °C for 3 days.

# Varietal difference of nine heat tolerance cultivars

We used nine cultivars of rice (*Oryza sativa* L.): three tolerant cultivars, N22, IR24, and IR36; and six popular Japanese cultivars with high palatability, AKT, HTM, KSH, NPB, HNH, and NKM (see Table 1). Under the

100

80


60

40

20

0

Spikelet fertility (%)



26°C/22°C 32°C/26°C 34°C/28°C 35°C/29°C 36°C/30°C

35 °C/29 °C treatment, the spikelet fertility of N22 was 65.1% (maximum); that of IR36 was 56.4%, and the least fertile was HNH at 8.0% (Fig. 4A). In the *japonica* rice cultivars, AKT had maximal fertility with 29.2%. In the spikelet fertility rates in eight cultivars except for N22, there was a positive correlation ( $R^2 = 0.889$ ) among the two different heat treatment cycles at 35 °C/29 °C and 34 °C/28 °C (Fig. 4B). Moreover, the daytime average panicle temperatures during the 35 °C/29 °C treatment in IR36 and HTM were 35.2 °C and 36.4 °C, respectively (Fig. 4C). There was no significant difference among the nine cultivars for panicle temperature, and there was no positive correlation between heat tolerance and panicle temperature (not shown).

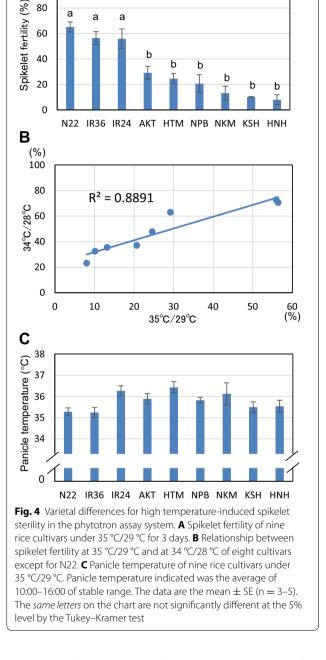
#### Discussion

In this study, we have developed a reliable screening system performable in a phytotron for high temperatureinduced spikelet sterility in rice (Fig. 1). In this system, providing only the main culm and fixing the distance from the lamp to the panicle allowed us to rule out the potential artifact of cultivar-to-cultivar variations in lamp-to-panicle distances. Consequently, it has been demonstrated that our system was capable for identifying two distinct tolerant groups even among nine tolerant cultivars previously reported.

# The robustness of the developed high

#### temperature-induced spikelet sterility assay system

Consistent with Maruyama et al. [19], we also observed similar varietal differences obtained in the TGC that



Α

100

NPB

IR36

нин

NKM

are required to generate the temperature-versus-fertility curve in each cultivar. Hence, it was concluded that our system is capable of simply but reproducibly evaluating varietal differences of high temperatureinduced spikelet sterility without generating any curve in each cultivar. Unlike leaves, the panicle is likely to be a heat-sensitive organ [20], and thus the distance from lamp to panicle should be a crucial factor influencing spikelet fertility. Therefore, it was essential to

exclude the potential artifact by keeping the distance between lamps and panicle tips uniform when evaluating potential varietal differences under the artificial light in a phytotron. In the preliminary experiment, ten plants per 1/5000 Wagner pot were transplanted and grown "without removing tillers", which provided considerably various panicle heights even for the same cultivar in a pot. When the same eight cultivars were examined by fixing the distance between the lamp and the panicle (Additional file 2: Fig. S2A), the evaluation failed. The trend obtained in the preliminary evaluation differed from Maruyama et al. [19] and the results of this work in which AKT, the high tolerance cultivar, had the lowest spikelet fertility, whereas conversely the sensitive cultivar NKM had comparatively high tolerance (Additional file 2: Fig. S2B). This contradiction could be explained by the variation in panicle heights in each pot. Additionally, the treatment of an individual plant at heading was unlikely to be uniform, presumably because of the differences in heading dates of each panicle in one pot, together with the difference in panicle heights among 10 individuals. These issues could be solved by using the newly designed pots with a height adjustment function (see Fig. 1) in the artificial rice paddy even with another potential influence of panicle excursion rate (typically, between 2 and 5 cm/ day, see [21]) (Figs. 1, 2). It is true that the optimization of the adjustable height system may be another issue to address prior to the experiment. Although the proposed height adjustment in each cultivar was successfully conducted for three days during the examination and did not require any further adjustment, except for N22 (see "Methods"), it may be necessary to extend the size of height-adjustment, depending on the cultivars.

Maruyama et al. [19] reported eight varietal differences using a temperature gradient chamber (TGC). Their system measured spikelet sterility under various temperature conditions that included a temperature gradient in the chamber, resulting in the detection of varietal differences to heat exposure with accuracy. However, there was a technical limitation for the number of cultivars to be tested, and under natural light, the assay could be influenced by fluctuating environmental conditions (e.g., shade). Additionally, this method requires more time and effort in checking panicle temperature, in addition to the difficulty of temperature management throughout a whole year. In contrast, our phytotron system, presented here, requires less effort and enables a reliable evaluation of heat tolerance among a greater number of candidate cultivars under fixed temperature conditions throughout a year.

#### Comparison with tolerance evaluation of previous reports

We revisited the question of whether the results obtained in the indirect TGC method hold true. Tolerance of heat-induced spikelet sterility in eight cultivars including 6 japonica and 2 indica cultivars used in Maruyama et al. [19] was determined by the temperature  $(T_{75})$  at which spikelet fertility becomes 75% of that of the control plants. They reported tolerance to spikelet sterility under high temperature was in the order of highest to lowest of; IR36, IR24, AKT, KSH, HTM, NPB, HNH, and NKM. In our study, following the 35 °C/29 °C treatment the tolerance to spikelet sterility was in the order of highest to lowest of; IR36, IR24, AKT, HTM, NPB, NKM, KSH, and HNH, and indicated similar varietal differences to those seen previously, except for the tolerance of KSH (Fig. 4A). They were shown to correlate (R = 0.77, p < 0.05). Several investigators showed that an aus cultivar, N22, had very high heat-induced spikelet sterility tolerance [15, 17, 18]. Other tolerant cultivars reported include NPB, AKT [9, 13], and KSH [11]. We evaluated all of these tolerant cultivars at once under high temperature conditions using the current system. Our results showed that the tolerance of N22 was prone to be higher than IR36, and the other cultivars showed similar varietal differences among the eight cultivars used by Maruyama et al. [19] (Fig. 4A), suggesting that this spikelet sterility assay system had high reliability and could be used to identify varietal differences even among cultivars (Figs. 3, 4) in the phytotron as an alternative method of TGC. Further evaluations using other candidate cultivars with high heat tolerance will be of importance in relation to breeding.

Furthermore, it was necessary to identify cultivars with heat tolerance greater than N22 for breeding purposes. The data suggested that the 3-day 35 °C/29 °C treatment allowed us to detect varietal differences even when the tolerance level indicated a numerical value above the 65.1% spikelet fertility of highly tolerant N22 cultivar (Fig. 3). Selecting highly heat tolerant cultivars from our genetic resources is currently under investigation.

#### Panicle temperature displays varietal differences

Panicle temperature based on  $T_{75}$  showed the certain varietal differences from +0.1 °C to -2.5 °C treatment temperatures [19]. In our phytotron assay system, the position of each potted plant was randomized in the artificial rice paddy to minimize possible variations in the set air temperature. The panicle temperature observed in the 35 °C/29 °C treatment showed that the recorded panicle temperatures of all cultivars were slightly higher than the air temperature (Fig. 4C). This difference might be explained by the absorption of the infrared rays from the metal halide lamps in panicles, as Yoshimoto et al.

ltem	Manufacturer/supplier	Type/part no.
Growth chamber	Tsubuku Co., Ltd., Kurume, Japan	TGE-3CS
Artificial rice paddy	Tsubuku Co., Ltd., Kurume, Japan	Width 1.33 m $ imes$ depth 1.33 m $ imes$ height 0.62 m, water capacity 510 L
Plastic pot	Tsubuku Co., Ltd., Kurume, Japan	Diameter 7 cm, height 30 cm, 6 holes in 3 cm steps at each of the two sides
Metal halide lamp	Iwasaki Electric Co., Ltd., Tokyo, Japan	M150FCLSP2-W/BUD
Refrigerator	Toshiba Carrier Corp., Kawasaki, Japan	TAM131AM-SV
Temperature control tank	Tsubuku Co., Ltd., Kurume, Japan	Width 0.7 m $ imes$ depth 0.7 m $ imes$ height 1.52 m, water capacity 100 L
Circulating pump	Sanso Electric Co., Ltd., Himeji, Japan	PH2-2/2AS6.4

Table 2 A list of the main components of the heat tolerance assay system

[22] discussed. Time course data during the period from insertion to removal of the sensors indicated relatively stable panicle temperature on the second day even with dynamic changes in water temperature (Additional file 1: Fig. S1), which is consistent with Nishiyama and Satake [20] who reported that the panicle was sensitive to heat. Under the field conditions, certain varietal differences in panicle temperature by evapotranspiration of the community or in panicle height are known to be important characters for high temperature-induced spikelet sterility tolerance [23]. Therefore, one would expect that the 1.2 °C difference might be due to the varietal differences of panicle temperatures; however, it should not be ignored that there was essentially no statistical difference in panicle temperature among cultivars, but there was a clear varietal difference for spikelet fertility, as shown in Fig. 4. Moreover, we did not observe any clear correlation between spikelet sterility tolerance and panicle temperature in this study. This has implied another possibility that high-temperature induced spikelet sterility may be superimposed by several factors including panicle temperature. Our data also suggest that the newly developed system is capable of isolating the influence of panicle temperature. Such a reproducible tolerance assay that could similarly eliminate potential artifacts will be useful in future studies. This may directly lead to the discovery of metabolites or genes that participate in the cause organization of spikelet sterility like the anther or pollen.

## Conclusion

The spikelet sterility caused by high temperatures is expected to become a serious problem in rice globally, including Japan [4]. Thus, it is desirable to breed rice varieties that combine high temperature tolerance with high palatability. We developed a new assay system for high temperature-induced spikelet sterility performable in phytotrons by producing uniform panicle heights in all tested cultivars under heat conditions. The data clearly showed that the system is capable of assaying spikelet sterility in an artificial rice paddy with a high reproducibility throughout a year. Therefore, the use of the system (see Table 2 for details) would allow for a stable and highly accurate evaluation in candidate cultivars/lines. In the future, research into high temperature-induced spikelet sterility will accelerate the following research into heat tolerance in popular cultivars and selection of the most heat tolerant cultivars. Additionally, this system could be used as an analytical tool for the analysis of genetic factors such as transcriptome and metabolome analyses. Finally, it is important to keep in mind that the varietal differences in the tolerance of high temperature-induced spikelet sterility will need to be crosschecked under field conditions, in addition to this phytotron assay. Development of such a system may also provide useful information for screening cultivars/lines in most annual crops including rice to accelerate genetic research.

#### **Additional files**

Additional file 1: Fig. S1. Time course of changes in set air temperature ( $T_{ai}$  solid line), panicle temperatures 1 ( $T_{P1}$ : closed circle) and 2 ( $T_{P2}$ : opened circle), and water temperature ( $T_{Wi}$ : closed triangle) in the artificial paddy field for 2 days recorded after inserting the fine thermocouples in two spikelets. Panicle temperatures were measured once the flowers were closed, as  $T_{P1}$  and  $T_{P2}$  started at 1 h after insertion of thermocouples. '+TC' and '-TC' indicate the time at insertion and removal of the sensors, respectively. Black bars indicate night. Note that the temperature of water in the paddy displayed diurnal changes according to the changes in air temperature and half of the lamps were turned off for 1 h at the beginning and end of 13 h of daytime, where  $T_{P1}$  and  $T_{P2}$  started to decline prior to the decline in  $T_{ar}$ .

Additional file 2: Fig. S2. The high temperature-induced spikelet sterility assay system before improvement in this study. A. The system had a fixed distance from lamp to panicle. Ten plants were planted in the same pot. B. Spikelet fertility of eight rice cultivars [19] was examined at 36 °C/30 °C for 3 days. Values are the mean  $\pm$  SE of 3–5 plants.

#### Authors' contributions

MH, HW, HS and SM conceived the project, and designed experiments. MH, CM-K and RT collected data. MH, HW and SM analysed the data and wrote the manuscript, and all authors contributed to revisions. All authors read and approved the final manuscript.

#### Acknowledgements

We thank Drs. Atsushi Maruyama and Hiroshi Nakano for many valuable suggestions during this study. We also thank Dr. Tomio Terao and NARO Genebank for providing seeds, and Ms. Kiyomi Koga, Ms. Kumika Kakiuchi, Ms. Fumie Tsuru and Ms. Fujiko Komiya for their technical assistance.

#### **Competing interests**

The authors declare that they have no competing interests.

#### Availability of data and materials

All data generated or analysed during this study are included in this published article and its supplementary information files.

#### Funding

This work was supported by a Grant from the Ministry of Agriculture, Forestry and Fisheries of Japan (Project for Climate Change, Rice-1102), and by JSPS KAKENHI Grant Numbers 15K14644 and 16H04870.

#### **Publisher's Note**

Springer Nature remains neutral with regard to jurisdictional claims in published maps and institutional affiliations.

Received: 18 August 2016 Accepted: 2 May 2017 Published online: 10 May 2017

#### References

- Peng S, Huang J, Sheehy JE, Laza RC, Visperas RM, Zhong X, Centeno GS, Khush GS, Cassman KG. Rice yields decline with higher night temperature from global warming. Proc Natl Acad Sci USA. 2004;101:9971–5.
- Hakata M, Kuroda M, Miyashita T, Yamaguchi T, Kojima M, Sakakibara H, Mitsui T, Yamakawa H. Suppression of α-amylase genes improves quality of rice grain ripened under high temperature. Plant Biotechnol J. 2012;10:1110–7.
- 3. Morita S, Wada H, Matsue Y. Countermeasures for heat damage in rice grain quality under climate change. Plant Prod Sci. 2016;19:1–11.
- Horie T, Matsui T, Nakagawa H, Omasa K. Effects of elevated CO<sub>2</sub> and global climate change on rice yield in Japan. In: Omasa K, Kai K, Taoda H, Uchijima Z, Yishino M, editors. Climate change and plants in East Asia. Tokyo: Springer-verlag; 1996. p. 39–56.
- Matsui T. Floret sterility induced by high temperatures at the flowering stage in rice (*Oryza sativa* L.). Jpn J Crop Sci. 2009;78:303–11 (in Japanese with English abstract)

# nese with English abstract).

 Cruz RV, Harasawa H, Lal M, Wu S, Anokhin Y, Punsalmaa B, Honda Y, Jafari M, Li C, Huu Ninh N. Climate change 2007: impacts, adaptation and vulnerability. In: Parry ML, Canziani OF, Palutikof JP, van der Linden PJ, Hanson CE, editors. Working group II contribution to the intergovernmental panel on climate change fourth assessment report of intergovernmental panel on climate change. Cambridge: Cambridge University Press; 2007. p. 469–506.

- Satake T, Yoshida S. High temperature-induced sterility in indica rices at flowering. Jpn J Crop Sci. 1978;47:6–17.
- Osada A, Sasiprapa V, Rahong M, Dhammanuvong S, Chakrabndhu H. Abnormal occurrence of empty grains of indica rice plants in the dry, hot season in Thailand. Proc Crop Sci Soc Jpn. 1973;42:103–9.
- Matsui T, Omasa K, Horie T. The difference in sterility due to high temperatures during the flowering period among japonica-rice varieties. Plant Prod Sci. 2001;4:90–3.
- Weerakoon WMW, Maruyama A, Ohba K. Impact of humidity on temperature-induced grain sterility in rice (*Oryza sativa* L). J Agron Crop Sci. 2008;194:135–40.
- Matsui T, Omasa K, Horie T. High temperature-induced spikelet sterility of japonica rice at flowering in relation to air temperature, humidity and wind velocity conditions. Jpn J Crop Sci. 1997;66:449–55.
- 12. Matsui T, Omasa K, Horie T. High temperature at flowering inhibits swelling of pollen grains, a driving force for thecae dehiscence in rice (*Oryza sativa* L). Plant Prod Sci. 2000;3:430–4.
- Matsui T, Omasa K. Rice (Oryza sativa L.) cultivars tolerant to high temperature at flowering: anther characteristics. Ann Bot. 2002;89:683–7.
- Nakagawa H, Horie T, Matsui T. Effects of climate change on rice production and adaptive technologies. In: Mew TW, Brar DS, Peng S, Dawe D, Hardy B, editors. Rice science: innovations and impact for livelihood. International Rice Research Institute: Los Baños; 2003. p. 635–58.
- Prasad PVV, Boote KJ, Allen LH Jr, Sheehy JE, Thomas JMG. Species, ecotype and cultivar differences in spikelet fertility and harvest index of rice in response to high temperature stress. Field Crop Res. 2006;95:398–411.
- Jagadish SVK, Craufurd PQ, Wheeler TR. High temperature stress and spikelet fertility in rice (*Oryza sativa* L.). J Exp Bot. 2007;58:1627–35.
- 17. Jagadish SVK, Craufurd PQ, Wheeler TR. Phenotyping parents of mapping populations of rice for heat tolerance during anthesis. Crop Sci. 2008;48:1140–6.
- Jagadish SVK, Muthurajan R, Oane R, Wheeler TR, Heuer S, Bennett J, Craufurd PQ. Physiological and proteomic approaches to address heat tolerance during anthesis in rice (*Oryza sativa* L.). J Exp Bot. 2010;61:143–56.
- Maruyama A, Weerakoon WMW, Wakiyama Y, Ohba K. Effects of increasing temperatures on spikelet fertility in different rice cultivars based on temperature gradient chamber experiments. J Agron Crop Sci. 2013;99:416–23.
- Nishiyama I, Satake T. High temperature damages in rice plants. Jpn J Trop Agric. 1981;25:14–9 (in Japanese).
- O'Toole JC, Namuco OS. Role of panicle exsertion in water stress induced sterility. Crop Sci. 1983;23:1093–7.
- Yoshimoto M, Fukuoka M, Hasegawa T, Utsumi M, Ishigooka Y, Kuwagata T. Integrated micrometeorology model for panicle and canopy temperature (IM<sup>2</sup>PACT) for rice heat stress studies under climate change. J Agric Meteorol. 2011;67:233–47.
- Fukuoka M, Yoshimoto M, Hasegawa T. Varietal range in transpiration conductance of flowering rice panicle and its impact on panicle temperature. Plant Prod Sci. 2012;15:258–64.

# Submit your next manuscript to BioMed Central and we will help you at every step:

- We accept pre-submission inquiries
- Our selector tool helps you to find the most relevant journal
- We provide round the clock customer support
- Convenient online submission
- Thorough peer review
- Inclusion in PubMed and all major indexing services

Submit your manuscript at www.biomedcentral.com/submit

• Maximum visibility for your research

